1-stage filter for 3-phase systems







Case 4A (25 A)

See below:

Case 4C-50

Approvals and Compliances

Description

- Terminals for three phases and ground
- 1 stage
- Very high attenuation
- Industrial or low leakage current versions

Unique Selling Proposition

- Compact design with small footprint
- Single-stage filter for high efficiency
- Light weight design
- Wide temperature range

Applications

- Voltage rating 520 VAC for world wide acceptance
- Protection against interference voltage from the mains
- Especially designed for industrial applications such as: Frequency Converters, Stepper Motor Drives, UPS-Systems, Inverters
- Suitable for use in equipment according to IEC/UL 60950

Weblinks

pdf datasheet, html-datasheet, General Product Information, Distributor-Stock-Check, Detailed request for product, Microsite

Technical Data

Rated Current	16 - 230A
Rated voltage	300/520 VAC, 50/60 Hz
Approval for	16 - 230 A @ 50 °C / 300/520 VAC; 50/60 Hz
Overload Current	1.5 x Ir for 1 minute, per hour
Dielectric Strength	> 2.25 kVDC between L-L
	> 2.75 kVDC between L-PE
	Test voltage 2 sec
Number of Filter Stages	1-stage
Weight	0.9 - 4 kg
Material: Housing	Metal
Sealing Compound	UL 94V-0

Mounting	Screw-on mounting on chassis			
Terminal	Screw clamps			
Operating Temperature	-40 °C to 100 °C			
Climatic Category	40/100/21 acc. to IEC 60068-1			
Degree of Protection IP 20 acc. to IEC 60529				
Protection Class	Suitable for appliances with protection class I acc. to IEC 61140			
MTBF	> 200'000h acc. to MIL-HB-217 F			

Approvals and Compliances

Detailed information on product approvals, code requirements, usage instructions and detailed test conditions can be looked up in Details about Approvals

Approvals

The approval mark is used by the testing authorities to certify compliance with the safety requirements placed on electronic products. Approval Reference Type: FMAC NEO

Approval Logo	Certificates	Certification Body	Description
10	VDE Approvals	VDE	Certificate Number: 40049000
. FU "	UL Approvals	UL	UL File Number: E72928

Product standards

Product standards that are referenced

Organization	Design	Standard	Description
<u>IEC</u>	Designed according to	IEC 60939	Passive filters for suppressing electromagnetic interference
(I)	Designed according to	UL 1283	Electromagnetic interference filters

Application standards

Application standards where the product can be used

Organization	Design	Standard	Description
<u>IEC</u>	Designed for applications acc.	IEC/UL 60950	IEC 60950-1 includes the basic requirements for the safety of information technology equipment.

Compliances

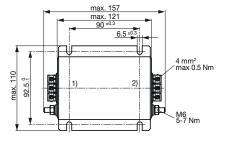
The product complies with following Guide Lines

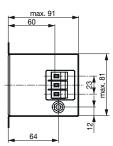
Identification	Details	Initiator	Description
C€	CE declaration of conformity	SCHURTER AG	The CE marking declares that the product complies with the applicable requirements laid down in the harmonisation of Community legislation on its affixing in accordance with EU Regulation 765/2008.
RoHS	RoHS	SCHURTER AG	EU Directive RoHS 2011/65/EU
©	China RoHS	SCHURTER AG	The law SJ / T 11363-2006 (China RoHS) has been in force since 1 March 2007. It is similar to the EU directive RoHS.
REACH	REACH	SCHURTER AG	On 1 June 2007, Regulation (EC) No 1907/2006 on the Registration, Evaluation, Authorization and Restriction of Chemicals 1 (abbreviated as "REACH") entered into force.

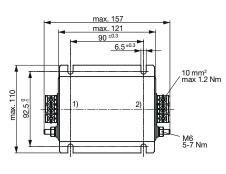
Dimension [mm]

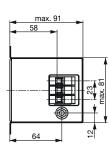
Case 4A (16 A)

Case 4A (25 A)







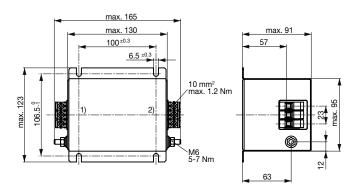


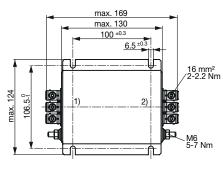
1) Line 2) Load

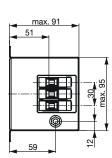
Case 4B-10

1) Line 2) Load

Case 4B-16



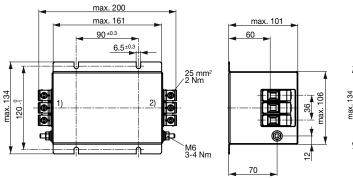


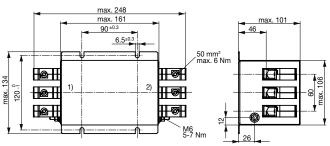


1) Line 2) Load 1) Line

2) Load

Case 4C-25 Case 4C-50

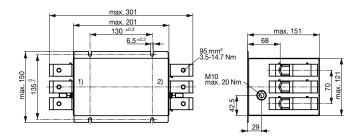




1) Line 2) Load

Case 4D

1) Line 2) Load

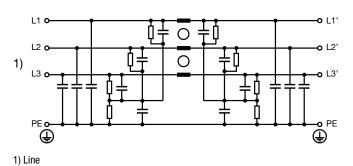


1) Line 2) Load

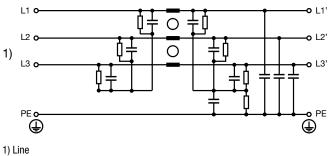
_, _-...

Diagrams

Industrial version



Low leakage current version

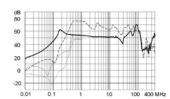


Attenuation Loss

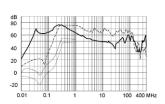
- - - - 50Ω differential mode _____ 50Ω common mode

Industrial version

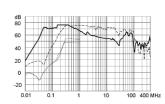




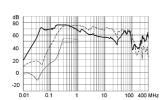
25 A



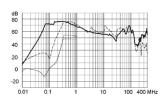
36 A



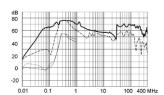
50 A



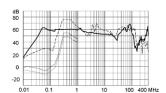
64 A



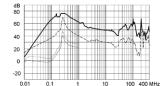
80 A



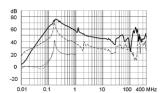
110 A



180 A

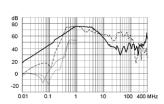


230 A

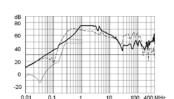


Low leakage current version

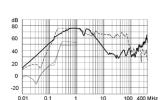
16 A



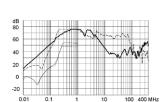
25 A



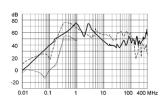
36 A



50 A



64 A



All Variants

Rated Current @ Ta 50°C [A]	Filter Type	Tripped Power Dissipation [W]	Contact Resistance [mΩ]	Leakage Cur- rent [mA] @ 440V, 60Hz 1)	Weight [kg]	Screw clamps [mm2] 2)	Housings	Order Number	
16	Industrial Version	1.6	6.2	1.5	0.9 kg	4	4A	3-104-580	
25	Industrial Version	1.9	3	10.7	1.1 kg	10	4A	3-104-581	
36	Industrial Version	3.2	2.4	10.7	1.2 kg	10	4B-10	3-104-582	
50	Industrial Version	6	2.4	11.4	1.2 kg	10	4B-10	3-104-583	
64	Industrial Version	3.7	0.9	11.4	1.3 kg	16	4B-16	3-104-584	
80	Industrial Version	4	0.6	12.2	1.4 kg	25	4C-25	3-104-585	
110	Industrial Version	4.9	0.4	12.2	2.5 kg	50	4C-50	3-104-586	

Rated Current @ Ta 50°C [A]	Filter Type	Tripped Power Dissipation [W]	Contact Resistance [mΩ]	Leakage Cur- rent [mA] @ 440V, 60Hz 1)	Weight [kg]	Screw clamps [mm2] 2)	Housings	Order Number	
180	Industrial Version	4.4	0.1	12.2	3 kg	95	4D	3-104-587	
230	Industrial Version	5.8	0.1	13.1	4 kg	95	4D	3-104-588	
16	Low leakage current version	1.6	6.2	1.4	0.9 kg	4	4A	3-104-862	
25	Low leakage current version	1.9	3	3	1.1 kg	10	4A	3-104-841	
36	Low leakage current version	3.2	2.4	3	1.2 kg	10	4B-10	3-104-872	
50	Low leakage current version	6	2.4	3	1.2 kg	10	4B-10	3-104-873	
64	Low leakage current version	3.7	0.9	3	1.3 kg	16	4B-16	3-104-874	

Most Popular.

 $A vailability for all products can be searched real-time: \\https://www.schurter.com/en/Stock-Check/Stock-Check-SCHURTER$

Packaging unit

1 Pcs

¹⁾ Nominal leakage current acc. to IEC60950 - 5.2.5. under normal operating conditions. Note: worst case leakage current acc. to IEC60950 - Annex G4 (situation with two interrupted lines) can be much higher.

²⁾ Maximum conductor cross section (wire gauge) to be used; a comparative table for AWG and mm² values can be found in the general product information www.schurter. com/emc_info